#### PACHHUNGA UNIVERSITY COLLEGE

(A Constituent College of Mizoram University)

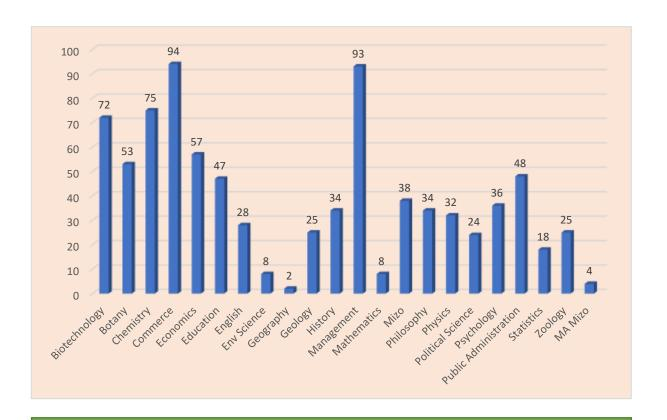


#### PARENTS FEEDBACK ANALYSIS (2023-2024)

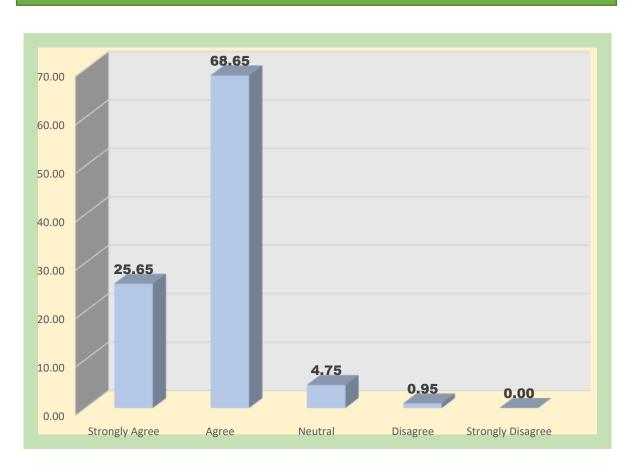
#### Methodology

- Feedbacks from Parents are collected through Online mode using Google Forms.
- Format of the Feedback is prepared by IQAC using Google Forms and distribute it to all the departments.
- The format followed is a five point scale questionnaire.
- Collection of data is usually done by Departmental IQAC-in-Charge in consultation with HOD.
- Collected data is verified and analysed by IQAC.
- Data analysis is carried out using MS- Excel 2021.

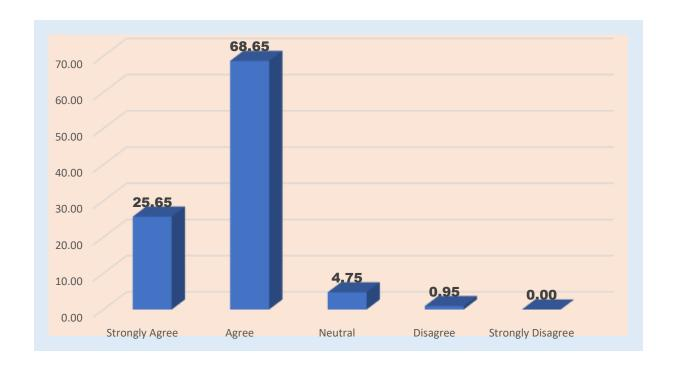
### **Department-Wise Respondents**



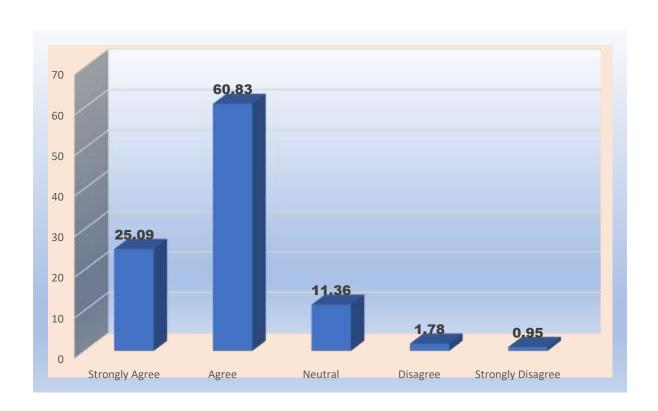
### **Teaching Methodology**



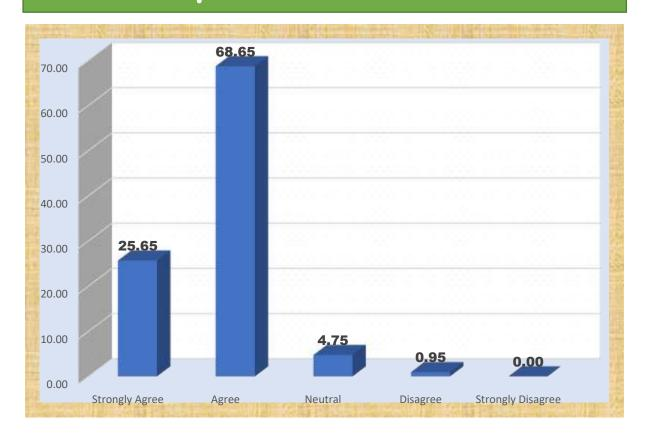
# Syllabus Coverage



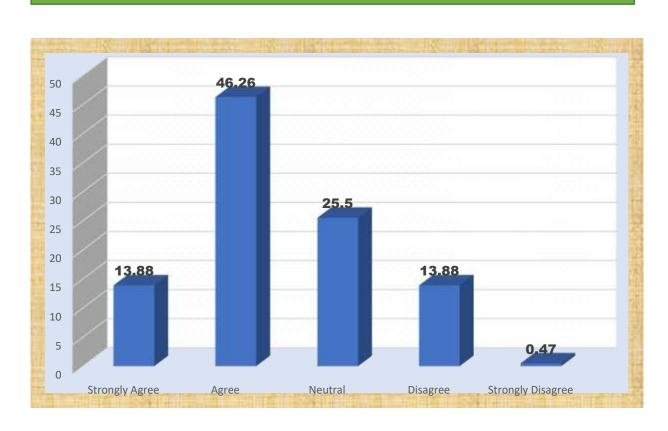
# Syllabus Design



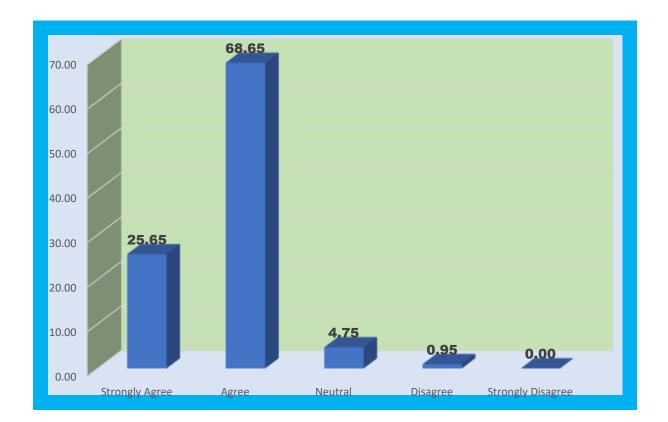
### **Report on Attendance**



# Report on Classroom Performance



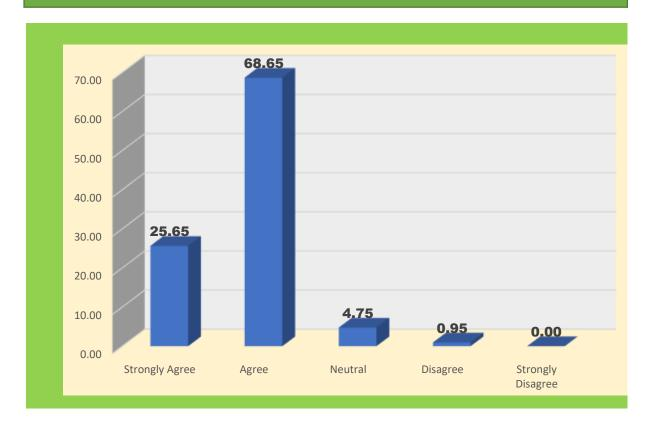
#### Report on Continuous Assessment Result



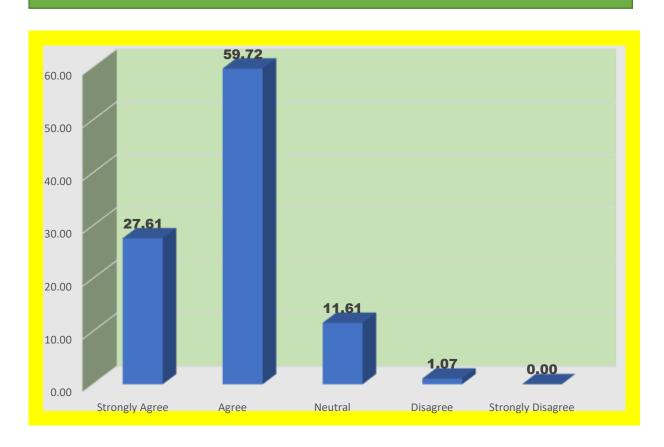
### Care given to students



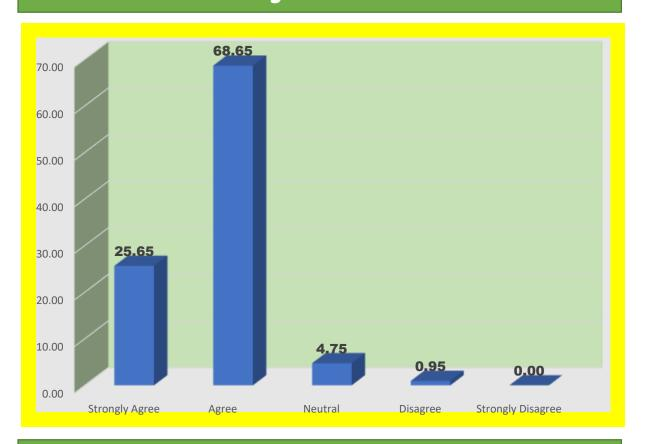
#### Follow-up on syllabus



#### Teacher's involvement



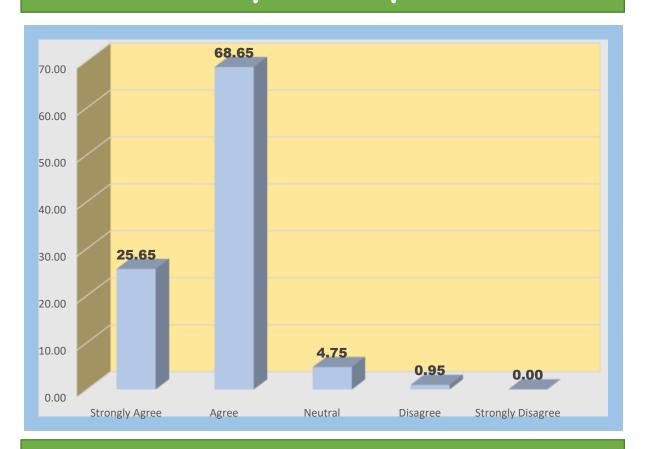
### Study materials



### Value added courses



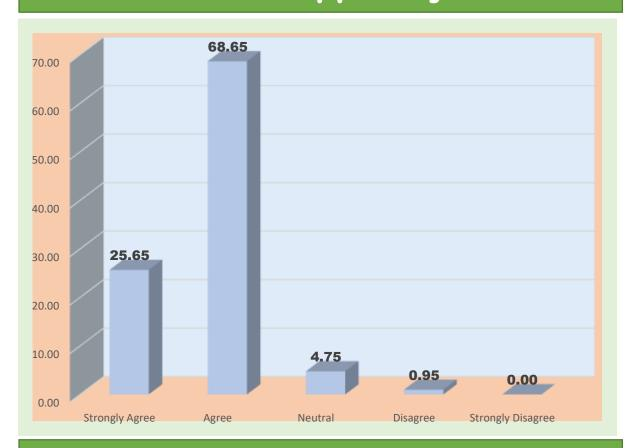
## Campus discipline



#### Infrastructure



# **Student's Support System**



### Sports Activities



#### **Co-curricular Activities**



#### Summary

| Sl. No. | Main Points                     | Strongly Agree | Agree | Neutral | Disagree | Strongly        |
|---------|---------------------------------|----------------|-------|---------|----------|-----------------|
|         |                                 | (%)            | (%)   | (%)     | (%)      | Disagree<br>(%) |
| 1       | Teaching Methodology            | 25.65          | 68.65 | 4.75    | 0.95     | 0.00            |
| 2       | Syllabus coverage               | 30.45          | 61.97 | 6.99    | 0.59     | 0.00            |
| 3       | Syllabus design                 | 25.09          | 60.83 | 11.36   | 1.78     | 0.95            |
| 4       | Report on Attendance            | 33.33          | 49.35 | 11.15   | 5.81     | 0.36            |
| 5       | Report on Classroom Performance | 13.88          | 46.26 | 25.50   | 13.88    | 0.47            |
| 6       | Report on CA results            | 34.00          | 54.15 | 8.29    | 3.08     | 0.47            |
| 7       | Care given to students          | 30.30          | 58.34 | 10.53   | 0.71     | 0.12            |
| 8       | Follow-up on syllabus           | 23.08          | 61.78 | 13.61   | 1.54     | 0.00            |
| 9       | Teachers involvement            | 27.61          | 59.72 | 11.61   | 1.07     | 0.00            |
| 10      | Study Materials                 | 26.04          | 53.49 | 17.04   | 2.72     | 0.71            |
| 11      | Value added courses             | 22.13          | 55.15 | 20.00   | 2.01     | 0.71            |
| 12      | Campus discipline               | 34.72          | 59.60 | 4.98    | 0.59     | 0.12            |
| 13      | Infrastructure                  | 32.38          | 59.07 | 7.71    | 0.71     | 0.12            |
| 14      | Students Support system         | 19.53          | 61.78 | 16.92   | 1.42     | 0.36            |
| 15      | Sports Activities               | 18.70          | 54.56 | 21.78   | 4.02     | 0.95            |
| 16      | Co-curricular activities        | 24.20          | 58.21 | 14.64   | 2.83     | 0.12            |
|         | Percentage                      | 26.32          | 57.68 | 12.93   | 2.73     | 0.34            |

- 26.32% of all responses strongly agrees and 57.68 % agrees with the questionnaire.
- There were only less than 2.73 % with disagree and strongly disagree responses.
- This analysis proved that 84.00 % of parents are positively in favour of the college's practices and the opportunities here. Only about 3.07 % are not in favour.

(DR. H.C. LALCHHUANAWMA)

Coordinator
Internal Quality Assurance Cell
Pachhunga University College
(A constituent college of Mizoram University)



(PROF. H. LALTHANZARA)

Principal Pachhunga University College Aizawl: Mizoram