PACHHUNGA UNIVERSITY COLLEGE

(A Constituent College of Mizoram University)



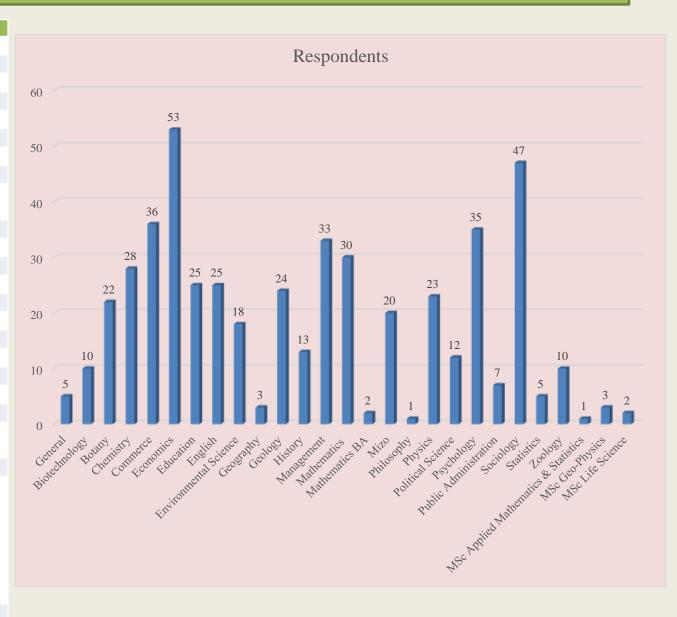
ALUMNI FEEDBACK ANALYSIS (2023-2024)

Methodology

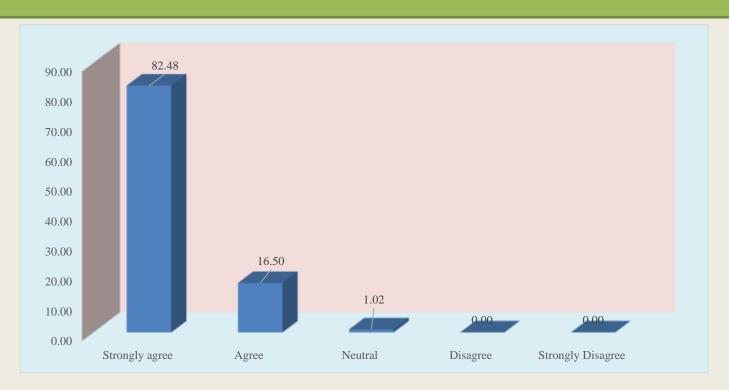
- Mode of feedback ONLINE using Google Forms.
- IQAC prepares format for collection of Alumni Feedback in Google Forms and distribute it to all the Departments.
- Data collection is done by Departmental IQAC-in-charge.
- The format followed is a five point scale questionnaire.
- Data collected is verified and analysed by IQAC.
- Data analysis is carried out using statistical analysis software MS Excel 2021.

Department-wise Respondents

1 General 5 2 Biotechnology 10 3 Botany 22 4 Chemistry 28 5 Commerce 36 6 Economics 53 7 Education 25 8 English 25 9 Environmental Science 18 10 Geography 03 11 Geology 24 12 History 13 13 Management 33 14 Mathematics 30 15 Mathematics BA 2 16 Mizo 20	nts
3 Botany 22 4 Chemistry 28 5 Commerce 36 6 Economics 53 7 Education 25 8 English 25 9 Environmental Science 18 10 Geography 03 11 Geology 24 12 History 13 13 Management 33 14 Mathematics 30 15 Mathematics BA 2 16 Mizo 20	
4 Chemistry 28 5 Commerce 36 6 Economics 53 7 Education 25 8 English 25 9 Environmental Science 18 10 Geography 03 11 Geology 24 12 History 13 13 Management 33 14 Mathematics 30 15 Mathematics BA 2 16 Mizo 20	
5 Commerce 36 6 Economics 53 7 Education 25 8 English 25 9 Environmental Science 18 10 Geography 03 11 Geology 24 12 History 13 13 Management 33 14 Mathematics 30 15 Mathematics BA 2 16 Mizo 20	
6 Economics 53 7 Education 25 8 English 25 9 Environmental Science 18 10 Geography 03 11 Geology 24 12 History 13 13 Management 33 14 Mathematics 30 15 Mathematics BA 2 16 Mizo 20	
7 Education 25 8 English 25 9 Environmental Science 18 10 Geography 03 11 Geology 24 12 History 13 13 Management 33 14 Mathematics 30 15 Mathematics BA 2 16 Mizo 20	
8 English 25 9 Environmental 5cience 18 10 Geography 03 11 Geology 24 12 History 13 13 Management 33 14 Mathematics 30 15 Mathematics BA 2 16 Mizo 20	
9 Environmental Science 18 10 Geography 03 11 Geology 24 12 History 13 13 Management 33 14 Mathematics 30 15 Mathematics BA 2 16 Mizo 20	
Science 18 10 Geography 03 11 Geology 24 12 History 13 13 Management 33 14 Mathematics 30 15 Mathematics BA 2 16 Mizo 20	
Science 18 10 Geography 03 11 Geology 24 12 History 13 13 Management 33 14 Mathematics 30 15 Mathematics BA 2 16 Mizo 20	
11 Geology 24 12 History 13 13 Management 33 14 Mathematics 30 15 Mathematics BA 2 16 Mizo 20	
12 History 13 13 Management 33 14 Mathematics 30 15 Mathematics BA 2 16 Mizo 20	
13 Management 33 14 Mathematics 30 15 Mathematics BA 2 16 Mizo 20	
14 Mathematics 30 15 Mathematics BA 2 16 Mizo 20	
15 Mathematics BA 2 16 Mizo 20	
16 Mizo 20	
17 Dhileannha	
17 Philosophy 01	
18 Physics 23	
19 Political Science 12	
20 Psychology 35	
Public 21	
Administration 07	
22 Sociology 47	
23 Statistics 5	
24 Zoology 10	
MSc Applied	
Mathematics &	
25 Statistics 1	
26 MSc Geo-Physics 3	
27 MSc Life Science 2	
493	



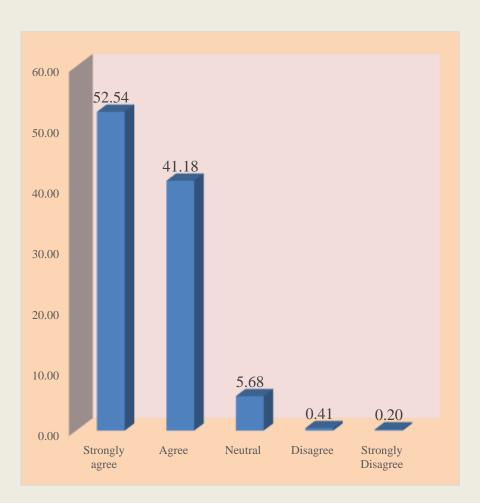
Q.1 I feel proud to be former student of PUC

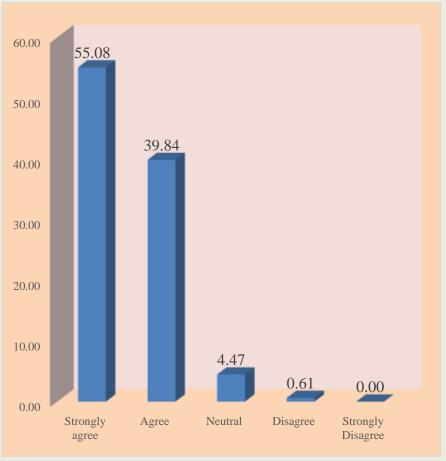


- Out of 493 respondents, 98.98% of respondents feels very proud to be former student of PUC.
- This is a good indicator of the satisfaction level of the students.
- No. of respondents: 22 UG departments, BA General, BA(Maths) and 3 PG departments participated.

Q.2 The learning I had in the college is useful in my career

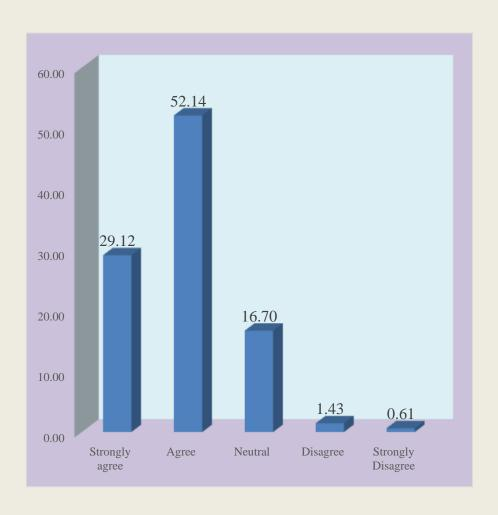
Q.3 Development in the College in recent years are appreciative

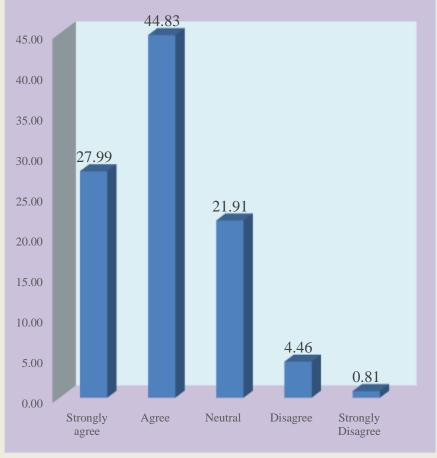




Q.4 New Courses introduced meet contemporary requirement

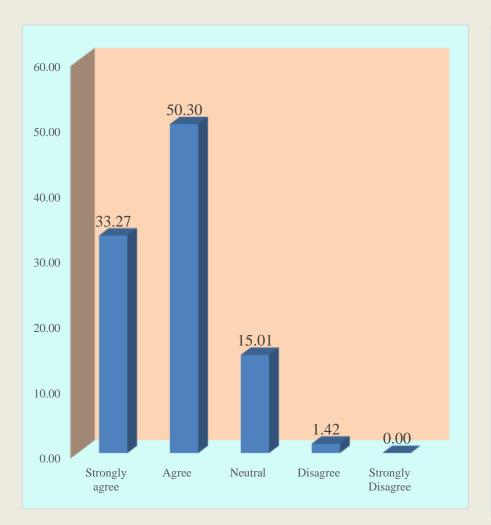
Q.5 PUC is involving Alumni in its activities

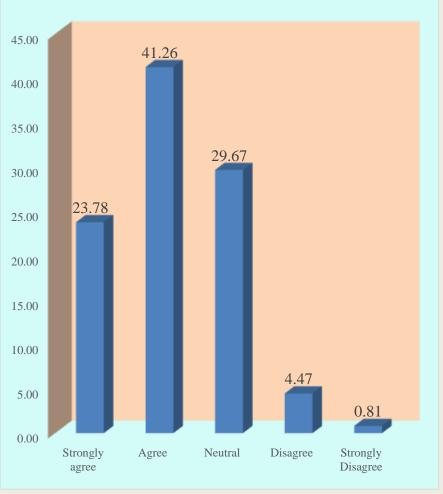




Q.6 The Alumni have a role to play in academically strengthening the college further

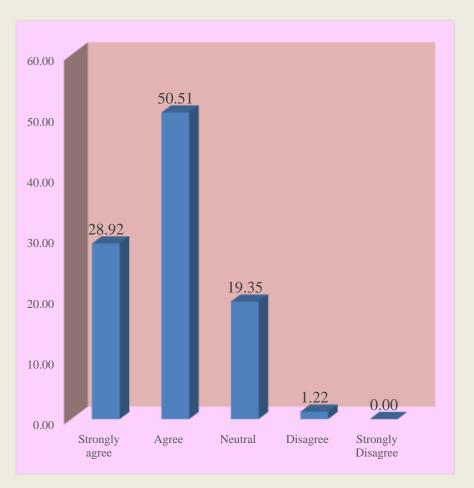
Q.7 The alumni have a role to play in financially strengthening the college further

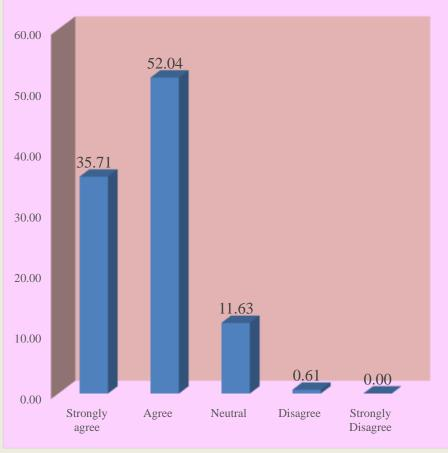




Q.8 Formation of department-wise alumni association is a step in the right direction

Q.9 The department administration should take initiative to efficiently enroll and strengthen the alumni association





Summary

Questions	Strongly Agree (%)	Agree (%)	Neutral (%)	Disagree (%)	Strongly Disagree (%)
1	82.48	16.50	1.02	0.00	0.00
2	52.54	41.18	5.68	0.41	0.20
3	55.08	39.84	4.47	0.61	0.00
4	29.12	52.14	16.70	1.43	0.61
5	27.99	44.83	21.91	4.46	0.81
6	33.27	50.30	15.01	1.42	0.00
7	23.78	41.26	29.67	4.47	0.81
8	28.92	50.51	19.35	1.22	0.00
9	35.71	52.04	11.63	0.61	0.00
Percentage	40.99%	43.18%	13.94%	1.63%	0.27%

- 40.99% respondents strongly agrees and 43.18% agrees with the questionnaire.
- There were only 1.63% with disagree and 0.27% with strongly disagree responses.
- This analysis proved that 84.17% of all responses are positively in favour and only 1.90% are not in favour.

Her

(DR. H.C. LALCHHUANAWMA)

Coordinator
Internal Quality Assurance Cell
Pachhunga University College
(A constituent college of Mizoram University)



(PROF. H. LALTHANZARA)

Principal
Pachhunga University College
Aizawl: Mizoram